

Fens Reservoir Drinking Water Quality Risk Assessment Report

RAPID Gate Two Annex

November 2022

This page left intentionally blank for pagination.

Mott MacDonald 22 Station Road Cambridge CB1 2JD United Kingdom

T +44 (0)1223 463500 mottmac.com

Fens Reservoir Drinking Water Quality Risk Assessment Report

RAPID Gate Two Annex

November 2022

Issue and Revision Record

P01 Oct 2022 AdC RH NW	First Issue
P02 Oct 2022 AdC RH NW	Inclusion of client comments
P03 Nov 2022 RH DB DB	Inclusion of client comments

Document reference: 421065059-GT2-MMD-XX-XX-RP-C-0017-P03

Information class: Standard

This document is issued for the party which commissioned it and for specific purposes connected with the abovecaptioned project only. It should not be relied upon by any other party or used for any other purpose.

We accept no responsibility for the consequences of this document being relied upon by any other party, or being used for any other purpose, or containing any error or omission which is due to an error or omission in data supplied to us by other parties.

This document contains confidential information and proprietary intellectual property. It should not be shown to other parties without consent from us and from the party which commissioned it.

Contents

Glo	ossary		vii
Exe	cutive	summary	1
1	Intro	duction	2
	1.1	WQRA Process	2
2	Meth	nodology	4
	2.1	Data Collection	5
	2.2	Development assessment team	5
	2.3	Engagement and liaison to gate two	6
	2.4	WQRA draft	6
		2.4.1 Consequence ratings	6
		2.4.2 Likelihood ratings	7
		2.4.3 Data flow	7
		2.4.4 Limiting hazards	8
	2.5	Strategic WQRA draft	12
		2.5.1 Key workshop conclusions	12
	2.6	Key assumptions and uncertainties	13
	2.7	Check outputs	14
3	Disc	ussion of initial assessment results	15
	3.1	Overall change in risk level	15
	3.2	Customer Acceptability	15
	3.3	Corrosivity	15
	3.4	Cryptosporidium removal	16
	3.5	Nitrates and nitrites	16
	3.6	Metaldehyde	16
	3.7	Poly and perfluorinated alkyl substances (PFAS)	16
	3.8	Emerging hazards	17
	3.9	DBPs	17
	3.10	Additional data requirements	17
4	Furth	ner work plan	19
	4.1	Water quality monitoring activities	19
	4.2	Future engagement	19
A.	Wate	er Quality Risk Assessment	20

v

Tables

Table 2.1: Workshop attendees and roles	5
Table 2.2: Engagement activities to gate two	6
Table 2.3: WQ risk framework: limiting hazard categories	8
Table 2.4: Common limiting hazards	9
Table 2.5: Additional limiting hazards	12
Figures	

Figure 1.1: Flow Diagram for the Fens Reservoir SRO
Figure 1.2: ACWG water quality risk process approach
Figure 2.1: WQ risk framework 5 x 5 matrix

2 3 4

Glossary

Abbreviation	Definition
A2AT	Anglian to Affinity Transfer
ACWG	All Company Working Group
DBPs	Disinfection by-products
DWI	Drinking Water Inspectorate
DWSP	Drinking water safety plan
IL	Information Letter
INNS	Invasive non-native species
MIB	Methylisoborneol
PCV	Prescribed concentration or value
PFAS	Poly and perfluorinated alkyl substances
PFOA	Perfluorooctanoic acid
PFOS	Perfluorooctane sulphonate
RAPID	Regulator's Alliance for Progressing Infrastructure Development
SLR	South Lincolnshire Reservoir
SRO	Strategic Resource Option
SWRA	Surface water risk assessment
The Regulations	The Water Supply (Water Quality) Regulations 2016
THMs	Trihalomethanes
ТОС	Total organic carbon
TSS	Target supply standard
UV	Ultraviolet
UV AOP	Ultraviolet advanced oxidation process
WQRA	Water quality risk assessment
WTW	Water treatment works

Executive summary

The Drinking Water Quality Risk Assessment Report is an annex prepared to support the gate two submission report to the Regulator's Alliance for Progressing Infrastructure Development (RAPID) for the Fens Reservoir Strategic Resource Option (SRO).

This report covers the water quality considerations of the Fens Reservoir SRO. Limiting hazards and their associated risk scores have been considered in the form of a water quality risk assessment (WQRA), which follows the guidance developed for the All Company Working Group (ACWG)¹. The WQRA has been developed in a grid format (see Appendix A) and reviewed in a collaborative strategic WQRA workshop.

A limiting hazard is defined in the ACWG guidance as hazards and hazardous events which are most likely to drive the development and/or acceptability and/or viability of the SRO. Throughout the WQRA process, the list of limiting hazards for the SRO has been reviewed and refined to give a representative, high-level view of the parameters which are likely to require treatment, and this has guided the concept design of the proposed treatment facility.

The gate one WQRA included limiting hazards from the following groups:

- Pathogens
- Acceptability due to change in chemistry
- Acceptability due to taste and odour
- Pesticides

- Nitrate/nitrite
- Change in metal types and form
- Disinfection by-product formation potential

During gate two, the following additional limiting hazards were identified through the WQRA process:

• Aluminium

- Perfluorooctane sulfonate (PFOS)
- Poly and perfluorinated alkyl substances (PFAS)
- Perfluorooctanoic acid (PFOA)

The WQRA process has also identified the information requirements and residual risk considerations that would need to be addressed moving forward into gate three. This would provide a more detailed understanding of the water quality risks associated with each option and, therefore, enable refinement of the treatment process design. Key considerations for this are whether nitrate treatment or additional PFAS (including PFOS and PFOA) treatment are required in the treatment process. Further water quality monitoring data can be used at gate three to help determine these treatment requirements.

Consumer acceptability is a key risk when transferring water. For Fens Reservoir there is a risk to consumers associated with the change in water source. This risk is applied to taste, odour and other aesthetic limiting hazards. The risk can be reviewed and updated as the design progresses. Customer engagement will be important as the scheme develops.

The requirement for ongoing water quality monitoring and further stakeholder engagement, including the Drinking Water Inspectorate, has been identified.

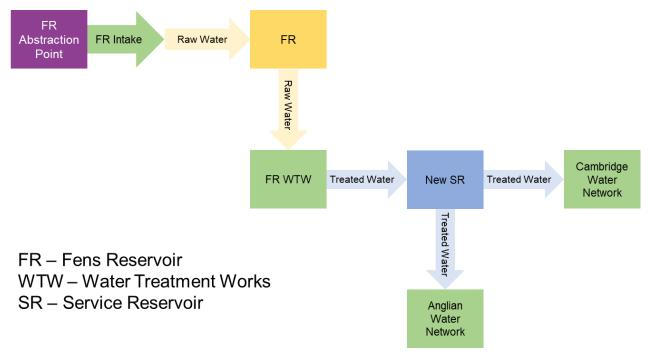
¹B19589BJ-DOC-001 Rev 06 ACWG WQ Risk Framework Report – Final (Strategic WQ Risk Framework FINAL Report) | 19/01/21 | ACWG

1 Introduction

This Drinking Water Quality Risk Assessment Report accompanies the gate two submission to RAPID for the Fens Reservoir Strategic Resource Option (SRO). The report summarises the water quality risk assessment (WQRA) that has been undertaken for the Fens Reservoir SRO, which has been updated from gate one using the most recent available water quality data.

The scheme includes the abstraction and treatment of water from Fens Reservoir in the Anglian Water region, followed by delivery of treated water into a different receiving Anglian Water zone as well as the Cambridge Water region, where the water meets the final water quality requirements and is distributed to consumers. The option is illustrated in the following Figure 1.1.

Figure 1.1: Flow Diagram for the Fens Reservoir SRO



Source: Mott MacDonald Ltd.

1.1 WQRA Process

The WQRA process has been developed by the All Company Working Group (ACWG) as a strategic semi-quantitative water quality risk assessment from source to consumer to determine the impact of new SRO schemes on drinking water quality. More specifically to this SRO, the Fens Reservoir SRO WQRA has been completed to assess the treated water quality risks associated with transfer of water from Fens Reservoir (in the Anglian region) to a different Anglian Water recipient supply zone as well as the Cambridge Water region. This risk assessment would therefore help inform the design and development of the option and ensure no deterioration in the water quality of the supply zone. The WQRA has been undertaken using current knowledge of water quality and the judgement of water company experts who are familiar with the sources and supply zones. The WQRA process can continue to feed into the design process as the project continues.

The purpose of this report is to summarise the gate two WQRA process from methodology through to results. The ACWG Water Quality Risk Framework Report² has been used to guide the risk assessment and splits the WQRA process into 5 stages, as seen in Figure 1.2.

Figure 1.2: ACWG water quality risk process approach



Source: ACWG Strategic WQ Risk Framework Report

For gate two, relevant data was collected in the form of SRO monitoring data for the Fens Reservoir catchment, and the knowledge of water quality experts for the receiving Anglian Water supply zone.

This information was built upon from the gate one surface water risk assessments (SWRAs). This updated data set was used to populate the WQRA for the Fens Reservoir SRO and helped determine the relevant hazards. Following this, the risks of these hazards to drinking water safety were analysed and a draft WQRA for Fens Reservoir SRO was produced. An assessment team for reviewing the draft WQRA was then assembled, consisting of water quality representatives and project stakeholders from Anglian Water and Cambridge Water as well as the relevant engineering expertise from Anglian Water and Jacobs. The draft was assessed in a collaborative strategic WQRA workshop where option-specific hazards, their risk ratings and associated mitigation techniques were discussed and agreed upon. The outputs of the workshop included identification of any data gaps, residual risk considerations and a fully populated WQRA. Further to this, Mott MacDonald were subsequently included in alignment meetings with Anglian Water, at which the South Lincolnshire Reservoir (SLR) SRO WQRA and the Fens Reservoir SRO WQRA were reviewed against each other to ensure alignment of the respective methodologies.

In summary, the gate two WQRA for the Fens Reservoir SRO has identified the need to review the proposed concept treatment design based on developing water quality data sets, and from the data available has identified that the key drinking water quality parameters requiring further analysis at future stages of development are poly and perfluorinated alkyl substances (PFAS), nitrate and consumer acceptability parameters. It should be noted that there are still data gaps, particularly with emerging hazards and therefore further analysis is required at gate three where possible. Sections 3 and 4 detail the actions to be completed for gate three that would allow for a more comprehensive understanding of the water quality risks going forward. The WQRA is an iterative process, and as further information becomes available and the schemes are developed further it is expected that the WQRA would be developed in greater detail.

² B19589BJ-DOC-001 Rev 06 ACWG WQ Risk Framework Report – Final (Strategic WQ Risk Framework FINAL Report) | 19/01/21 | ACWG

2 Methodology

The process of undertaking the steps outlined in Figure 1.2 is detailed in Sections 2.1–2.7. The steps taken to complete the Fens Reservoir SRO WQRA were guided and organised by the responsible lead technical author, Anglian Water. As suggested in the ACWG WQ Risk Framework Report, this party is responsible for collating and analysing water quality risk data to provide an initial draft of the WQRA for the SRO. This party is also responsible for convening the strategic water quality risk assessment workshop to review and develop the risk assessment. This review should be completed to the agreement of all water companies affected by the SRO. The framework states a WQRA should be completed for each materially different option at each RAPID stage gate, with the resulting risk assessment remaining a live document to eventually be overtaken by the development of a drinking water safety plan (DWSP) in line with DWI regulations.

The Strategic WQ Risk Framework provides guidance for completing the assessment of water quality risks based on existing water company risk assessment techniques. This has allowed for an easier integration of existing risk assessment data into the WQRAs. For example, the approach outlined adopts a 5 x 5 matrix of hazard likelihoods and consequences, seen in Figure 2.1, that aligns with the scoring system used by water companies.

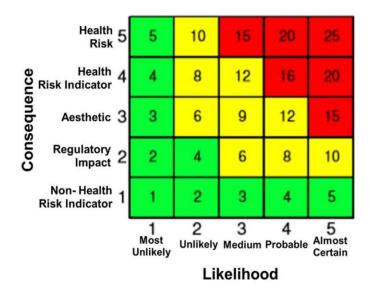


Figure 2.1: WQ risk framework 5 x 5 matrix

Source: ACWG Strategic Risk Framework Report

A key consideration in the methodology recommends focussing on only the limiting hazards likely to affect the development of an option design. These limiting hazards are defined within the WQ Framework as:

"Hazards and hazardous events which are most likely to drive the development and/or acceptability and/or viability of the SRO or water supply scheme"

This definition has been produced in recognition of the need to complete a strategic, high level WQRA appropriate for the conceptual development of the SRO. As there are numerous waterborne pathogens and chemicals that could affect drinking water wholesomeness, as defined

in The Water Supply (Water Quality) Regulations 2016³ (The Regulations), the practical suggestion is to consider the few that are limiting. That is, where the magnitude of risks and their required mitigation determines the design of treatment. This allows for a more focussed assessment of risks, better aligned with the design development and data types and availability at early stages of RAPID gated analysis.

The methodology undertaken for this SRO follows the approach set out in the ACWG WQ Framework Report. It is anticipated that moving through future gates, the WQRA would continue to follow ACWG methodology as further information becomes available, and the Fens Reservoir SRO is developed.

To complete the risk assessment, a strategic WQRA was used to capture the risks associated with hazards across seven stages from catchment through to consumer. Each stage contains a pre-mitigated risk section and post-mitigated risk section, with space for suggested controls, residual risk considerations and actions. The results of the Fens Reservoir SRO workshop can be seen in Appendix A.

2.1 Data Collection

To best inform the Fens Reservoir SRO WQRA and support option design considerations, data relevant to the option catchment, abstraction location, distribution networks and consumer regions were collected.

DWSPs were not available for the exact abstraction zone, as the option involves new abstraction points. Raw water quality data collected as part of the Fens Reservoir SRO monitoring programme developed following gate one was used to inform the stages upstream of the treatment stage of the WQRA.

For the receiving Anglian zones water quality expert knowledge was used to inform risk ratings post-treatment stage of the WQRA.

2.2 Development assessment team

The ACWG Risk Framework report states that an assessment team should be convened to include representatives from any water company affected by the SRO. Therefore, staff who provided information during data collection, had experience in water quality risk assessments or were involved in the conceptual design and intended operation of the SRO were invited to participate in reviewing the WQRA. Appropriate representatives from water quality teams were included in the assessment, as seen in Table 2.1, to ensure their insight was captured.

Table 2.1: Assessment team

Organisation	Assessment Role
Anglian Water	Water Quality Policy and Strategy Manager
Anglian Water	Water Quality Risk Manager
Jacobs	Treatment Design Engineer on behalf of Anglian Water for Fens WTW
Cambridge Water	WQRA reviewer for Cambridge Water

³ The Water Supply (Water Quality) Regulations 2016 | 2016 No.614 | 26/05/16 | UK GOV

2.3 Engagement and liaison to gate two

Specific engagement activities undertaken for gate two can be seen in Table 2.2. It should be noted the WQRA process for the Fens Reservoir SRO was completed in conjunction with the SLR SRO WQRA and the A2AT (Anglian to Affinity Transfer) WQRA, and therefore some engagement activities covered all three SROs.

Table 2.2:	Engagement activities	to	gate	two
------------	-----------------------	----	------	-----

Activity	Date	Organisation involved	Purpose
Pre-workshop meeting	June 2022	Affinity Water, Anglian Water, Jacobs, Arup, Mott MacDonald	To outline WQRA process and workshop expectations.
Data requests	Multiple	Anglian Water	Updated water quality data requested to inform the WQRA draft ratings
Fens Reservoir SRO pre- workshop correspondence	Throughout	Anglian Water, Mott MacDonald	Set-up workshop outline/content
Fens workshop	July 2022	Anglian Water, Jacobs	Conducting a review of the drafted WQRA for the Fens Reservoir SRO.
Fens Reservoir SRO workshop alignment	August 2022	Anglian Water, Mott MacDonald	Alignment of the Fens Reservoir SRO with SLR SRO
Fens Reservoir SRO WQRA review by Cambridge Water	September 2022	Cambridge Water	Review of the WQRA by Cambridge Water

2.4 WQRA draft

Drafting the Fens Reservoir SRO water quality risk assessment consisted of several stages and revisions to prepare it adequately for review in the workshop. The initial stage involved collecting and processing the water quality data, then inputting the draft likelihood ratings and finally ensuring the risk scores flowed appropriately across all seven WQRA stages from catchment through to consumer.

2.4.1 Consequence ratings

To ensure consistency across all stages and options in gate two, a list was produced that standardised the consequence ratings of each hazardous parameter. The ratings were based on information sourced from the WHO Guidelines for Drinking Water Quality⁴ and followed the 5x5 risk matrix system of grading consequences.

The ratings were built on the assumption that the hazards were present above the limits set by The Water Supply (Water Quality) Regulations 2016, and the effects would therefore range from "non-health risk indicator" to "aesthetic" impacts to "health impacts" as shown in Figure 2.1. Where no limits were available from The Regulations, the consequence ratings were chosen assuming the hazard was present at a concentration high enough to attain the most severe consequence category possible as shown in Figure 2.1; for example, total organic carbon (TOC) has no specific limit in the Supply (Water Quality) Regulations other than a requirement for "no abnormal change", but is an indicator for bacterial growth, and therefore earns a consequence rating of 4. This rating is for health risk indicators, because while TOC does not inherently classify as a "health risk", it also does not cause purely "aesthetic" consequences. The standardised consequence ratings were then input into the Fens Reservoir SRO WQRA.

It should be noted that at gate one, while metaldehyde was given a consequence rating of 5 in the draft WQRA, in the gate one workshop the water quality experts determined that metaldehyde

6

⁴ <u>Guidelines for drinking-water quality: fourth edition incorporating the first addendum | 2017 |</u>

Geneva: World Health Organization | Licence: CC BY-NC-SA 3.0 IGO.

concentrations seen in the water were not high enough to cause a health impact, but could still breach the DWI regulatory limit, so for gate one the metaldehyde consequence rating was adjusted to a 2 on the basis of it having no more than a "Regulatory Impact" (see Figure 2.1).

At gate two the water quality monitoring data showed that there has been no breach in DWI regulatory limit, so no change was made from gate one to the metaldehyde consequence rating. Further monitoring in the future may change this view.

2.4.2 Likelihood ratings

Following the consequence ratings, the draft likelihood ratings were determined based on the water quality monitoring programme data and water quality expert knowledge and input into the WQRA. Following this the ratings were then reviewed by water quality experts during the workshop meeting as listed in Table 2.2.

For certain parameters where no data was available, but the hazard was deemed limiting, assumptions were made as to likelihoods based on expert opinion. An example of this is the "Trihalomethanes (THMs)" parameter that was deemed low risk until the treatment stage where the likelihood would increase pre-mitigation as THMs are formed as a result of the disinfection process. Once mitigated through organics removal and careful consideration of the operation of the disinfection process the risk falls. Other parameters in the catchment that required expert opinion to score as no data was available included odour, taste, and viruses. There were several parameters with no data available in the abstraction stage and these were scored according to the method set out in Section 2.4.3.

For the catchment stage, water quality monitoring data from Anglian Water at the possible abstraction locations and expert judgment was used to assess the likelihood of a parameter breaching The Water Supply (Water Quality) Regulations 2016 limits. In addition, Anglian Water has Target Supply Standard (TSS) limits, which in some instances are stricter than the limits imposed by The Water Supply (Water Quality) Regulations 2016. The likelihood scoring was based on how often the parameter historically breached the Supply (Water Quality) Regulations and TSS limits on an annual basis.

Where possible, likelihood ratings in the treatment stage were reduced between pre- and postmitigation based on expert opinion to determine the effectiveness of control measures on hazard reduction. These assumptions were also applied during the WQRA drafting stage of gate two, with the knowledge they would be reviewed and agreed upon in the WQRA collaborative workshop.

Combined with the standardised consequence ratings, the likelihood ratings populated the WQRA with overall risk scores for each parameter at every stage.

2.4.3 Data flow

Having populated the risk assessment with risk scores, gaps in data for certain stages or variations in scores between adjacent stages were evident. Therefore, to ensure a sensible flow of risk scores from catchment through to consumer, where no data was available for a particular stage of the WQRA, the risk rating was carried forward from an upstream stage where this data was available e.g., raw water conveyance stage. Furthermore, for parameters where risk ratings increased from an upstream to a downstream stage the transition was retained and discussed in the workshop. For example, it was discussed in the workshop that there is an elevated risk in the Anglian Water distribution network of dirty/discoloured water as a result of increased flow velocity and flow direction changes due to unplanned network activity. Therefore, the parameter likelihood increased after the treatment stage of the WQRA in the distribution stage.

2.4.4 Limiting hazards

An initial review of the Fens Reservoir SRO indicated that at a minimum, the hazardous parameters that should be considered for analysis in the WQRA included pathogens, cryptosporidium, turbidity, pesticides, and metals as these parameters are key to developing the design of a water treatment works.

Following this, the ACWG Water Quality Risk Framework Report recommends including limiting hazards from the following groups seen in Table 2.3:

Type of SRO -> Likely limiting hazards	Reservoir source	Ground water source	Influence of sewage	Raw water transfer	Treated water transfer
Pathogens – e.g. Cryptosporidium, viruses	~	~	~	~	~
Emerging hazards – e.g. nitrosamines, 1,4-dioxane, PFAS	~	~	~		
Acceptability due to change in chemistry - e.g. alkalinity	~	~	~	~	~
Acceptability - taste and odour	~	~	~	~	~
Pesticides – e.g. metaldehyde	~		~	~	
Nitrate/Nitrite		~	~	~	
Corrosion potential					~
Change in metal types and form	~	~		~	
Disinfection byproduct formation potential	~		~	~	~

Table 2.3: WQ risk framework: limiting hazard categories

Source: ACWG Strategic WQ Risk Framework Report

Taking at least one limiting hazard from each of these categories to ensure each category was represented, an initial set of limiting hazards was developed in conjunction with the available data.

Additionally, any further Fens Reservoir SRO-specific water quality hazards deemed likely to drive the development and/or acceptability and/or viability of the SRO or water supply scheme were then assessed. These limiting hazards were determined using water quality monitoring data sets and water quality expert knowledge during the workshops. By choosing parameters that were either high risk in the water quality monitoring suite, above The Water Supply (Water Quality) Regulations 2016 limits, above Anglian Water TSS limits, or could not be mitigated by the treatment technology required for another limiting hazard, a further set of the key parameters for the Fens Reservoir SRO was produced. These full list of limiting hazards is shown in Table 2.4 below. The limiting hazards were reviewed and confirmed during the collaborative WQRA workshop, utilising the expert knowledge of workshop attendees.

Table 2.4: Limiting hazards

Limiting Hazard	Category	Justification
Coliform bacteria	Pathogen	Standard limiting hazard covering pathogens and is considered the most suitable indicator of faecal contamination. Coliform bacteria drives the development of the water supply scheme as it is an indicator of health risks.
Cryptosporidium	Pathogen	Limiting hazard because the parameter is a microbiological contaminant uniquely treated. Cryptosporidium is likely to drive the development of the water supply scheme due to associated high health risks. Traditional methods of pathogen treatment are not effective against cryptosporidium.
Iron	Change in metal types and form	Naturally occurring limiting hazard requiring removal. Iron is likely to drive the development of the water supply scheme due to natural abundance in the catchment.
Manganese	Change in metal types and form	Naturally occurring limiting hazard requiring removal. Manganese is likely to drive the development of the water supply scheme due to natural abundance.
Bromide	Disinfection by- product formation potential	Bromide is not a health concern itself, but harmful bromide-related by-products (such as bromate) can be formed through the oxidation and disinfection processes, so bromide is a limiting hazard to ensure this risk is considered when selecting treatment processes.
Sulphate	Acceptability and Corrosion	Limiting hazard because sulphate is likely to drive the acceptability of the water supply scheme by consumers due to its effect on taste. Possibility of sulphate concentrations changing and impacting on water perception when water is supplied from a new catchment. A combination of sulphate, chloride and alkalinity is used to determine the Larson-Skold index corrosivity indicator. Close control of Larson-Skold index is therefore required.
Bromate	Disinfection by- product formation potential	By-product of ozonation of bromide. As ozonation is considered as part of the treatment train it is a limiting hazard as it impacts design considerations for the oxidation and disinfection processes.
Lead	Change in metal types and form	Lead is a health risk and is most likely to occur in drinking water as a result of plumbosolvency issues in the distribution network. Chosen as a limiting hazard because lead is likely to drive the requirement for orthophosphate dosing (where orthophosphate is a measure for plumbosolvency control).
Trihalomethanes (THMs)	Disinfection by product formation potential	Limiting hazard because parameter is likely to drive the viability of the water supply scheme due to introduction of disinfection by-product (DBP) health risks. DBPs could be formed through the disinfection process at the new water treatment works, so careful selection of disinfection process is required.
Nitrate	Nitrate/Nitrite	Limiting hazard requiring removal as nitrate is likely to drive the development/viability of the water supply scheme due to associated health risks and formation potential of nitrite.
Nitrite	Nitrate/Nitrite	Limiting hazard requiring removal as nitrite is likely to drive the development/viability of the water supply scheme due to associated health risks.
Pesticides (total)	Pesticides	Limiting agricultural chemical hazard requiring removal. Pesticides are likely to drive the development/viability of the water supply scheme due to associated high health risks.

Limiting Hazard	Category	Justification
Propyzamide	Pesticides	Limiting agricultural chemical hazard requiring removal. Pesticides are likely to drive the development/viability of the water supply scheme due to associated high health risks.
Metaldehyde	Pesticides	Metaldehyde is selected as a limiting hazard because it is recognised as being particularly challenging to remove from water. Therefore, it could drive the treatment process selection.
1,2-dichloroethane	Chemical hazard	1,2-dichloroethane is selected as the standard limiting hazard covering solvents. 1,2-dichloroethane is likely to drive the development of the water supply scheme due to being a health risk.
Benzo(a)pyrene	Chemical hazard	Benzo(a)pyrene to be limiting hazard covering hydrocarbons and requiring removal. Limiting hazard because parameter is likely to drive the development of the water supply scheme due to associated high health risks. Additionally, there is a risk of uptake of benzo(a)pyrene from the coal, tar, or bitumen linings of the pipes in the distribution network.
Dirty/discoloured water	Acceptability	Limiting hazard because parameter is likely to drive acceptability of water supply scheme by consumers and therefore requires adequate treatment and mains conditioning flows.
Odour	Acceptability	Limiting hazard because parameter is likely to drive acceptability of water supply scheme by consumers and therefore requiring treatment. The transfer of water from a different Anglian Water zones could lead to customers experiencing a change in perception of their water therefore, it is assumed that odour is a key factor in the requirement for final water conditioning.
Taste	Acceptability	Limiting hazard because parameter is likely to drive acceptability of water supply scheme by consumers and therefore requiring treatment. The transfer of water from a different Anglian Water zone could lead to customers experiencing a change in perception of their water, therefore it is assumed that taste is a key factor in the requirement for final water conditioning.
Change in hardness/alkalinity	Acceptability and Corrosion	Limiting hazard because parameter is likely to drive the acceptability of the water supply scheme by consumers. Catchment hardness and alkalinity may be different to that in the consumer region and therefore water supply may require conditioning, as well as a comprehensive customer engagement plan to address residual concerns over change in water supply that cannot be treated or removed. A combination of sulphate, chloride and alkalinity is used to determine the Larson-Skold index corrosivity indicator. Close control of Larson-Skold index is therefore required.
Geosmin/2-Methylisoborneol (MIB)	Acceptability	Geosmin is an algal by-product and is a limiting hazard because it can lead to taste and odour issues affecting customer acceptability.
Change in source type (e.g., Groundwater - surface)	Acceptability	Limiting hazard because parameter is likely to drive the acceptability of the water supply scheme by consumers. The transfer of water from a different Anglian Water zone could lead to customers experiencing a change in perception of their water, therefore it is assumed that this parameter is a key factor in the requirement for final water conditioning as well as a comprehensive customer engagement plan to address residual concerns over change in water supply that cannot be treated or removed.
Pathogens – Bacteria, Viruses, Protozoa	Pathogens	This parameter is to be a standard limiting hazard covering viruses and therefore requiring disinfection. Viruses are likely to drive viability of water supply scheme due to associated health risks.
Total organic carbon	Disinfection by- product formation potential and Pathogens	Limiting hazard because parameter is likely to drive the development/viability of the water supply scheme and therefore requires removal (e.g. activated carbon or membrane filtration). Total organic carbon (TOC) can be a factor in DBP formation, and is an indicator for bacterial growth and therefore introduces associated health risks. Additionally if the chlorine residual post-treatment is low, TOC could be a factor in biofilm growth in the network downstream of the WTW.

Limiting Hazard	Category	Justification
Invasive Non-Native Species (INNS)		With any raw water transfer there is a risk of transfer of non-native species. INNS is included as a limiting hazard to drive the development of treatment processes to ensure the risk of INNS transfer is mitigated.
Chloride	Acceptability and Corrosion	Limiting hazard because chloride is likely to drive the acceptability of the water supply scheme by consumers due to its effect on taste. Possibility of chloride concentrations changing and impacting on water perception when water is supplied from a new catchment. A combination of sulphate, chloride and alkalinity is used to determine the Larson-Skold index corrosivity indicator. Close control of Larson-Skold index is therefore required.
Radioactivity (Alpha, Beta, Tritium)	Emerging hazard	Limiting hazard because parameter can cause a health risk to consumers, and therefore requires removal.
Turbidity	Pathogens and acceptability	Turbidity is likely to drive the development of the water supply scheme, specifically plant design and operability. The turbidity of the water needs to be below 1.0 NTU when it enters the disinfection process to comply with DWI Regulation 26. It is also likely to drive the acceptability of the water supply scheme by consumers and therefore requires removal.
Algae	Acceptability	Limiting hazard because parameter can impede the effectiveness of the clarification and filtration processes, and can have an impact on customer acceptability.
DBPs (Disinfection by- products)	Disinfection by product formation potential	Limiting hazard because parameter is likely to drive the viability of the water supply scheme due to introduction of DBP health risks. DBPs could be formed through the disinfection process at the new water treatment works, so careful selection of disinfection process is required.
PFAS	Emerging hazard	Limiting hazard because parameter is emerging hazard of concern. Present in the Fens catchment area at the River Great Ouse and at the Old Bedford River/River Delph.
PFOS	Emerging hazard	Limiting hazard because parameter is emerging hazard of concern. Present in the Fens catchment area at the River Great Ouse and at the Old Bedford River/River Delph.
PFOA	Emerging hazard	Limiting hazard because parameter is emerging hazard of concern. Present in the Fens catchment area at the River Great Ouse and at the Old Bedford River/River Delph.
Aluminium	Change in metal types and form	Limiting hazard because choice of coagulant during the concept design is an aluminium coagulant.

2.5 Strategic WQRA draft

The WQRA workshop process is summarised as follows:

- 1. Introduction to WQRA and summary of water supply scheme
- 2. Identification of a limiting hazard
- 3. Assigning a pre-mitigated risk score (both likelihood and consequence)
- 4. Identify the recommended mitigations
- 5. Assigning a post mitigated risk score (both likelihood and consequence), and
- 6. Detailing any residual risk considerations

The ACWG guidance states a collaborative workshop between all SRO stakeholders should be completed to fulfil the recommendation outlined in Section 7 (RAPID) of the DWI Guidance Note on Resilience of Water Supplies in Water Resources Planning⁵. The first iteration of this workshop contained high level analysis of the risks associated with the option and the gate two iteration built upon this with more detailed analysis, using updated data sets and a team of experts with a more developed understanding of the Fens Reservoir SRO.

The workshop began with an introduction to water quality risk assessments and a summary of the Fens Reservoir SRO. The WQRA methodology and updates since gate one were discussed and the Fens Reservoir SRO WQRA was reviewed in a grid format (the WQRA itself can be seen in Appendix A, and from this changes from gate one to gate two can be seen). The first step of the WQRA involved a data review to confirm if the data collected was representative of the actual hazards present.

Next, the WQRA was filtered to show limiting hazards chosen during drafting. The list of limiting hazards was discussed and agreed to be representative of the water quality risks faced by the scheme. At the beginning of the workshop any limiting hazards which were previously not considered (such as aluminium) were agreed as they were deemed by those present to likely drive the development and acceptability of the scheme. They were then included as limiting hazards.

Having identified the relevant limiting hazards, the draft likelihood scores of all parameters were then reviewed across all stages. Where necessary, scores were updated based on attendees' expert opinions. During this likelihood review, appropriate control measures were discussed for each limiting hazard and updated accordingly. Where applicable, residual risk considerations were noted, and actions listed. These actions detailed the treatment technologies to be considered in the option design and where further information was required for WQRA analysis at gate three.

2.5.1 Key workshop conclusions

The key conclusions of the workshop were:

- Further water quality data is required for the gate three WQRA, particularly from the Fens Reservoir abstraction locations.
- The workshop identified that customer engagement during the RAPID gated process would be key in reducing the risk of acceptability issues. Consumer research for changes in source type is ongoing and the results can tie into the gate three drinking water quality risk assessment process.
- Chloride, sulphate, and alkalinity need to be considered in the risk analyses as they are foundational in understanding the Larson-Skold index.

⁵ Guidance Note: Resilience of Water Supplies in Water Resources Planning | Long Term Planning for the Quality of Drinking Water Supplies | Guidance to water companies | July 2021 | Drinking Water Inspectorate

- Removal or inactivation of cryptosporidium to Anglian Water standards should be considered in the Fens Reservoir SRO treatment design. Fens Reservoir is expected to provide sufficient attenuation of cryptosporidium in conjunction with the treatment process outlined in the gate two concept design.
- For DBPs and THMs, disinfection process operational parameters need to be carefully considered at gate three of the drinking water quality assessment process to ensure low likelihood of formation.
- Nitrate/nitrite removal would need to be carefully considered as part of the treatment process design to achieve PCV level requirements.
- Continuous monitoring of emerging hazards particularly PFAS including PFOS and PFOA needs to continue to assess the need for dedicated treatment at Fens WTW.
- Aluminium was considered as a limiting hazard due to the choice of coagulant in the treatment works concept design. As such, careful consideration of dosing would be required in the design.
- According to the discussions by water quality experts there are dirty/discoloured water risks associated with iron and/or manganese deposits in the distribution network. These existing risks are currently monitored and managed and would be continuously monitored with the implementation of the Fens Reservoir SRO. They are reflected in the medium scores given to iron, manganese, and dirty/discoloured water in the distribution stage through to the consumer stage.
- For customer acceptability parameters such as odour, taste and changes in source type, the
 risk likelihood post-treatment was not reduced to 1 and remained an amber risk through to the
 consumer stage of the WQRA. This is as a result of uncertainty around customer acceptability,
 as it is unlikely there would be immediate categorical acceptance of the change in water after
 the SRO is implemented. As customer engagement continues through the RAPID gated
 process it is expected that the risk for customer acceptability parameters would reduce, which
 can then be reflected in future WQRAs.

2.6 Key assumptions and uncertainties

In order to progress the water quality risk assessment through gate two, several assumptions had to be made. These assumptions are summarised below.

- It has been assumed the SRO water quality monitoring programme is a suitable gate two
 representation of water quality at the proposed new Fens Reservoir abstraction points at the
 River Great Ouse upstream of Earith, and at the Old Bedford River/River Delph in the Ouse
 Washes by Welches Dam (it should be noted that the abstraction locations may change as
 the project progresses).
- Having assumed the data collected was reflective of the water quality risks, it was then
 presented during the collaborative strategic workshop for review. It was assumed that the
 suggestions made by the water quality experts present were accurate and the WQRA scorings
 were updated accordingly. Where possible, these updates were noted in the comments
 section of the WQRA (see Appendix A).
- When drafting the WQRA, as discussed in Section 2.4.4 a list of limiting hazards applicable to the SRO was produced. It was assumed this list sufficiently covered the minimum limiting hazard assessment requirements outlined in the ACWG WQ Framework. This was then discussed in the WQRA workshop, and an opportunity was given to the water quality experts present to highlight any further limiting hazards of concern. The only known parameter group that has not been fully analysed in gate two is the 'emerging hazards' category, which is discussed further in Section 3.8.
- Where appropriate, as discussed in Section 2.4.3, the available water quality risk data was merged to ensure a coherent flow in risks from catchment through to consumer. As some data

sets were not available, particularly in the abstraction stage, expert opinion was instead used to review how risks changed throughout the system. It is assumed that as more data becomes available, as discussed in Section 3.10, the need for data merging would reduce.

 Metaldehyde was included in the gate two analysis as a limiting hazard due to it currently being a high-risk agricultural chemical. However, it has been prohibited from the end of March 2022 and so it is assumed that by the time this SRO is implemented metaldehyde would be a less relevant hazard. Nonetheless, despite it being prohibited, it cannot be guaranteed that metaldehyde levels in the catchment would drop, as there is a risk that reserve stores may still be used, and long-term persistence in the environment is unknown. Therefore, this should still be considered in future WQRAs based on monitoring data.

2.7 Check outputs

By reviewing and agreeing on data sources in the strategic WQRA workshop, it is assumed that all the appropriate and available water quality risk information has been identified. Where data is yet to be drawn into the assessment, this has been noted in Section 3.10 with the aim of filling the identified data gaps for gate three. These data gaps have been communicated for inclusion in the SRO water quality monitoring programme. The water quality risk assessment itself has been used to confirm that changes may be needed to the gate two concept treatment design, as discussed in Section 3.

3 Discussion of initial assessment results

The gate two WQRA has identified the need to review the proposed concept treatment design based on developing water quality data sets. Building on the key workshop conclusions listed in the Section 2.5.1 several considerations need to be made, which may impact the concept design, as the option progresses through the RAPID gated process. These considerations are discussed in Section 3.1 - 3.10.

Considering the iterative nature of the risk assessment, supplementary data may reveal updated risks from limiting hazards and this would feed into updated design considerations. Therefore, a key outcome from the initial assessment is that as more information becomes available the additional data would be used in future WQRAs. Analysis of emerging hazards is also imperative moving forward to gate three and is discussed further in Section 3.8.

The Fens Reservoir SRO WQRA reviewed during the strategic workshop can be found in Appendix A. This document summarises the flow of risks from catchment through to consumer and highlights the limiting hazards that should be considered and researched as the treatment design progresses through the RAPID stage gates.

3.1 Risk Level Change

Fens Reservoir would provide a new source of drinking water, and therefore implementation of the Fens Reservoir SRO would result in Anglian Water and Cambridge Water customers receiving water from a different source at their taps. This new water would have different properties to that currently received, and therefore there would be an inherent change in the probabilities associated with many of the hazards, and therefore a change in risk level. Active management of these hazards through public engagement throughout the scheme development would be required to ensure that the risk of change in customer acceptability of the water is minimised. A key part of the DWI definition of water wholesomeness is that the water be acceptable to consumers, so public engagement to minimise the risk of changes to customer acceptability would be a crucial aspect of option development.

3.2 Customer Acceptability

There is likely to be a change in customer perception of the water as a result of scheme implementation. Odour, taste, changes in hardness/alkalinity and changes in source type are all included in the WQRA as limiting hazards which mainly impact customer acceptability. These hazards may occur as a result of the change of supply source. Therefore, customer engagement is required to minimise the likelihood of consumer rejection.

Initially for gate one, for customer acceptability parameters a medium risk was retained across the distribution and consumer stages pre-mitigation, where customer engagement as a mitigation reduced the risk to a low risk. However, at this stage in the gated process it was decided in the workshop to increase the likelihood risk to a 2 to retain a medium risk rating at the consumer stage post mitigated control. This was decided based on feedback from the DWI where it was suggested that it is unlikely there would be an immediate categorical acceptance of the change in water after the SRO is implemented. The likelihood risk occurring is to be reviewed at future gates based on the proposed continuous customer engagement.

3.3 Corrosivity

A change in water source as proposed can lead to a change in corrosivity of the water. Anglian Water representatives indicated that chloride, sulphate, and alkalinity need to be considered in

the risk analyses as they are foundational in understanding the Larson-Skold index. This index is used by Anglian Water as an indicator of corrosivity in the network and therefore tracing these three parameters is an important aspect to reduce corrosion of galvanised iron pipes in the network. This requirement would be confirmed in detailed design but is proposed at the new Fens water treatment works (WTWs).

3.4 Cryptosporidium removal

Due to water quality events highlighted during the gate one workshop, removal or inactivation of cryptosporidium must be achieved to Anglian Water standards. This is to be accomplished through using a combination of treatment at the WTW and reservoir storage at Fens Reservoir. It was discussed and agreed that the reservoir storage would provide sufficient attenuation of cryptosporidium in conjunction with the treatment process outlined in the concept design to achieve the required removal without the need for advanced treatment.

3.5 Nitrates and nitrites

The need for nitrate/nitrite treatment was reviewed in the workshop. It was decided that further investigation on nitrate levels needed to occur, as nitrate in the catchment at the at the River Great Ouse and at the Old Bedford River/River Delph exceeded The Water Supply (Water Quality) Regulations 2016 levels on multiple occasions. In the workshop it was discussed that there is a potential for blending and buffering in the Fens reservoir. However, it was also decided that the risk likelihood would not be reduced in the upstream stages from treatment as the extent of the buffering/blending was not certain.

The need for nitrate treatment at the treatment stage of the WQRA was also reviewed in the workshop. At this stage in the RAPID gated process nitrate removal is not proposed as part of the concept design for the water treatment works. However, it was decided that modelling and further study is required at future gates to determine if treatment is required. The WQRA was updated to include a medium water quality risk post-treatment to the consumer stage due to the uncertainty of the risk being fully mitigated. It was clearly stated that as the gated stages progress this risk would be reduced to green at consumer stage and that the level at the final water sample tap at the WTW must be compliant with the nitrate PCV (see Appendix A).

3.6 Metaldehyde

As of March 2022, metaldehyde use has been prohibited. As at gate one it was discussed in the workshop that the assumption that metaldehyde use will stop cannot be made, and also the risk of legacy metaldehyde within the catchment is not currently understood. As such metaldehyde remained a limiting hazard. It was recommended in the workshop that water quality monitoring be continued to check levels of metaldehyde and the need for removal to be reviewed at future gates through processes such as UV AOP (ultraviolet advanced oxidation process).

3.7 Poly and perfluorinated alkyl substances (PFAS)

Poly and perfluorinated alkyl substances (PFAS) are a large group of manufactured organofluorine chemicals that have a wide range of industrial applications. Two examples of PFAS chemicals are PFOS (perfluorooctane sulphonate) and PFOA (perfluorooctanoic acid). They are widely used, bioaccumulate, are not readily biodegradable and are known to have high impact on human health. In accordance with recently published regulatory DWI guidance, PFAS have been highlighted as a particularly significant emerging hazard.

DWI guidance classifies PFAS (including PFOS and PFOA) into three tiers: Tier 1 is <0.01 μ g/l, Tier 2 is <0.1 μ g/l and Tier 3 is > or equal to 0.1 μ g/l. PFAS levels between 0.01 μ g/l and 0.1 μ g/l are considered risks and are to be highlighted as drinking water quality risks to the wholesomeness of consumers' supply. Guidance from the DWI also introduced 47 PFAS

compounds for analysis. An investigation into the full 47 compounds is currently underway, therefore there is uncertainty surrounding the risk of PFAS in the catchment.

During the workshop a consensus was reached to keep the PFAS, PFOS and PFOA risk ratings as 'medium' up to the treatment stage of the WQRA due to uncertainty and need of further monitoring data. Additionally Anglian Water (in line with PFAS risk assessments that Anglian Water have carried out for other surface water WTWs) would assume that this would be a medium risk site. At the time of the workshop the data sets available were not extensive and further monitoring alongside the investigation into the 47 compounds is to be continued through gate three.

The proposed concept design for the treatment stage which includes granular activated carbon (GAC) may be effective at removing PFAS thus reducing the likelihood of additional treatment being required as discussed in the workshop. The water quality sampling programme and future DWI research into PFAS treatability can continue to inform any further design requirements. As the SRO scheme progresses through the RAPID gated process, a PFAS risk assessment can be developed for the Fens Reservoir catchment in accordance with DWI information letter - IL 03/2022⁶ which can inform the concept design at gate three and be reflected in the water quality risk assessment.

3.8 Emerging hazards

Data available for the Fens Reservoir SRO was analysed at gate two, which included PFAS (specifically PFOS and PFOA) (Section 3.7), beta radioactivity, and chromium hexavalent. The data used to produce the list of limiting hazards did not raise any parameters as being of concern, however the data available is limited. As stated in Section 3.7 any emerging information with respect to the sample data, alongside future DWI guidance on PFAS would inform the WQRA and concept design through the gated process. Emerging hazards can continue to be monitored, therefore if the water quality monitoring programme determines that there are emerging hazards of concern, they can be assessed in the WQRA at future gated stages.

It should also be noted that DWI guidance on long term planning for the quality of drinking water supplies⁷ recognises other enduring or emerging risks such as geosmin/MIB, endocrine disrupting chemicals, pharmaceuticals, personal and domestic care products. Any new DWI guidance or ACWG strategy for analysing emerging hazards should be reviewed and incorporated at future gates and the water quality monitoring programme extended accordingly.

3.9 DBPs

Following on from gate one careful consideration is still needed regarding disinfection by-product formation and trihalomethanes (THMs) formation. The current concept design proposes UV disinfection followed by a chlorine residual to allow a measurable residual to be maintained in the network. However, it was identified in the workshop that the balance of UV disinfection strength vs chlorination dose has not been evaluated and would impact THM and DBP formation. Therefore, this should be studied further and the risk at the treatment stage in the WQRA reviewed at gate three.

3.10 Additional data requirements

After the WQRA workshop the monitoring programme was aligned with the list of limiting hazards such that the applicable limiting hazards (or indicators thereof) were included. Data is required for the limiting hazards at the water sources to confirm and refine the information presented in the

⁶ Information Letter 03/2022 PFAS guidance | March 2022 | Drinking Water Inspectorate

⁷ Guidance note | Long term planning for the quality of drinking water supplies | Guidance to water companies | September 2022 | Drinking Water Inspectorate

WQRA. Following gate two the monitoring programme can continue monitoring the water quality parameters for Fens Reservoir abstraction through to gate three.

4 Further work plan and summary

4.1 Water quality monitoring activities

Section 3 summarises additional considerations required for an updated WQRA, and by extension an updated design required moving forward to gate three, potentially including nitrate/nitrite removal and PFAS removal considerations to meet water quality standards. The SRO water quality monitoring programme, undertaken in agreement with the Environment Agency and Natural England, was initially implemented at gate one to capture water quality data required at key abstraction locations, and is ongoing.

Additional water quality monitoring requirements for emerging hazards (including 47 PFAS compounds) has been included in the monitoring programme. This monitoring programme is to be continued through to gate three. As discussed in Section 3.10 the monitoring programme has been aligned with the list of limiting hazards to ensure all limiting hazards are included. These data sets are recommended to be used to inform the gate three water quality risk assessment and to resolve the data gaps highlighted during the gate one and gate two processes, apart from some emerging hazards as discussed in Section 3.8.

4.2 Future engagement

As options are further developed and a greater understanding of water quality risks is available, it could become appropriate to undertake further WQRA workshops where additional SRO stakeholders may be invited to attend for their input on option development. Future engagement would also include liaising with DWI to ensure feedback on risks considered are in line with current policies and recommendations. Water quality representatives can continue to be included to ensure that the design is developed in line with their expert knowledge and latest updates to water company policies.

4.3 Summary

A WQRA was developed to identify key hazards associated with the Fens Reservoir SRO, and their risk across the seven WQRA stages of catchment, abstraction, raw water conveyance, treatment, storage, distribution and consumer. The WQRA assessment team included water quality representatives, as well as the relevant engineering expertise such as the treatment design engineer. The WQRA was reviewed and agreed at a collaborative workshop.

Key outcomes from the workshop were that it should be considered whether nitrate treatment or additional PFAS (including PFOS and PFOA) treatment are required in the treatment process. Further water quality monitoring data can be used at gate three to help determine these treatment requirements.


Further to this it was found that consumer acceptability is a key risk when transferring water. For SLR there is a risk to consumers associated with the change in water source. This risk is applied to taste, odour and other aesthetic limiting hazards. The risk can be reviewed and updated as the design progresses. Customer engagement will be important as the scheme develops.

Additionally the requirement for ongoing water quality monitoring and further stakeholder engagement, including the Drinking Water Inspectorate, has been identified.

A. Water Quality Risk Assessment

Fens Reservoir	Fens Reservoir WQRA, Gate 2	Casheeri	Post-migred	hypityrid	Abstraction Peor excipated	Instant dak Jansier Jahren Jah		e watter conseignance Proce mitigatesi	An arigant	Teatners) Four integrate	Production of the stage of the	Bioge	Pestmingulari	Restant cirk annikradom de	Distribution	Pest mitganet	In mitgated	Careare	Pesarcipital
Even under set anticitieg lagues Mide Open and	BigHaard Permeter-details and somerstary shellowed Consequences	Rok Rok Genneriusy Gannel Likel	Dend Conception Residential Resident Sciencestration Action 1	ikelbest Georgeon Mit Richerseine	Control Likeboost Consequences in	Institut da Analasia Analasia Antona Ukalhani Canaparona	Rich Generatory General Like	elbasi Genergaran Besi	idad idab <mark>Residend ida</mark> Antiona Likelihand Consequences	Rai Raidonnency Gener ibilited Generation	Resider (n) Resider (n) sublication Address Database Da	Kin Kin Generative General Shall	ani Concepanos Ratifical risk	Restaul risk smithenism Anton Salisma Genergamen	Ità Balonneray Gant Malla	nd Consepanses Residuation Residuation	Anima Likelband Conseponen	Rain Commentary Control Likelbook	Genergenen Resident führ Resident führ ansätzenden Anton
	Add Fried Trade and Annual Annua	Mark A Amagination on Physics Markowski and Amagination on Physics In a constraint of the data (2011) In a constraint of the data (2011	All A Forder will be that a fund on the strength of the stren	N N N N N N N N N N N N N N N N N N N		Martanian de la construcción de	NARYA Makatana ku Nakatana ku Antarana ku Antarana ku Antarana ku Antarana ku Markana ku		And A Reveal pulse maintaining pulses and and and Mark A Reveal pulse and and a Reveal pulse and a Reveal pul	And a companying in the second	In the stand water	• • • • • • • • • • • • • • • • • • • •			An Analogo Bonan We Analogo Bonan Sector Bonan	• •		Mar F Bulkeye Ban Ken Y. Ban Ken Y. Ban Ken Kati . S Ban Ken Ken Ken Ken Ken Ken Ken Ken Ken Ke	• • • •
otherway.	Mit Albert An Charlen and Mittel and Andreas Mittel and Mittel and Andreas Mittel and Mittel and Andreas Mittel and Mittel and Mittel and Mittel Mittel and Mittel and Mittel Mittel and Mittel and Mittel and Mittel and Mittel Mittel and Mittel and Mittel and Mittel and Mittel and Mittel Mittel and Mittel and Mittel and Mittel and Mittel Mittel and Mittel and Mitte		 And Annual Annual	• • • ·		A 2 - 2 - 2 - 2 - 2 - 2 - 2 - 2 - 2 - 2	A Sea of the sear search for designed age	s. s.	Marken Marken Stransmission Andread Marken M	Mark in the splane adult in the splane mark in the splane adult in the splane adult is the splane mark in the splane adult is the splane adult i	A constraint of the second sec	 And Alexan exception of approximate approximation 	n n en	UT AT AN AND AND AND AND AND AND AND AND AND	sa r kongo konso Na r kongo konso Na r konsona Na konso	sa rashqofa sa 1 8 ta Administrativa satis	A A N.	Mart Russey Bartan Mart Russey Mart Martan Martine Katanan	• •
-	Also Ferry Enderstand Statistics and a ferry first statist and a ferry first statistics and a ferry fir	Net Statestef Form Network Statestef Manual Alternation Magnetic Alternation Regions Alternation Based	V V V V V V V V V V V V V V V V V V V	 a Part Monto comp 		N1 A Strate artists with Strategies and the strategies of the strategies of the strategies of the N2 A Strategies and the strategies of the strategies of the N2 A Strategies of the strategi	National States and St		Marana Managarana Maran	Min Anoma Managara and Anoma Anom Anoma Anoma A Anoma Anoma Ano	A subscription of the subs	 March March Rest And Providence Handler State (Second Second Secon		A 1 MININA NA BAR WARDS AND	Ale 2 Subgest fundered Register and and the subgest of an exact after subgest of a state and a state subgest of a state and a state and a state subgest of a state and a state and a state subgest of a state and a	se a facingo fan sur San Traja da San	² San 8 Multipleter San 8 Mar 1 Mar 1	Mart Malange Sola Mart Mart Ray and Sola Martin Malan Sola Martin Mart Sola Mart Sola Mart Mart Sola Mart Sola Mart Sola Mart Mart Sola Mart Sola Mart Sola Mart Sola Mart Mart Sola Mart Sola Mart Sola Mart Sola Mart Sola Mart Sola Mart Mart Sola Mart S	• •
napan	A set of the descent set of the set of	и	 Mr. A Silva muse frage solution of the second second second second second second second second second second second second second second second second second muse for the second second second second second muse for the second second second second second second second muse for the second se	n n 10 Maria Maria		Mar Alburg and San Alburg	Marina da ser		Har Annual Annua	windowski strangen ander strang	te instantisticularitation and a second and	 March March Strandschurter Register 		A Managama and a second and as second and a	And A though particular is been as a function of the particular is the stand and a function of the particular is the standard and the standard and the standard and the standard and standard and stan	 Mai F Media Manggeo and Baseline and an and an and an and an and an and an a		No.4 Bit Matter Tar andreas Mit + Star and Star Mit + Star and Star Mit + Star and Star Mit + Star and Star Mit + Star and Star	• •
	N 1 for degrading a solution of a long of the solution of the	•		• • • Part Manager		 To Single Date Management Management Management Management Management 	5 No. 75 or Statution down rep.		No Register.	A status and a sta	An and a second			11 STATUS OF THE ADDRESS OF THE ADDR	 In Antonio span In Antonio span In Antonio span In Antonio span 	• • • • • • • • • • • • • • • • • • •		Mark Manga Sanaka Markananan Markananan Markananan Markananan	• • • •
nier	Nach Theory Annual State	 Same Provident al para Same Provident al para Same Res 		· · ·		•	•		•		An Andreas Andreas Andreas Andreas And	•			Na Falorage Series			Nata A Markaya Baranan K. Nata Kana K. Nata	 Berner statistication para glastication and exploration with stage y same whether the state and statistication and state and state and state and statistication and state and state and state and statistication and state and state and state and state and state and state and state and state para state and state and state and state and state and state and state and state and s
	An a factoria basis and the first of particular basis and the first of the factoria	ter a sa halando anti ad Integro antino (g.	s s subspace la trata. Unit service de la trata de la	n a senten de la constante		ALL ST. Katoly for Lan. All St. Katolik Singer Manager	 Best # Bit com Annual from Annual from 		Hard Honorean Andread Angeler Ange	An a Yang Managara ang Kang Kang Kang Kang Kang Kang Kang	A second	•			ear a thuising forms We 1 Fundamental agusti a billions			Ball 2 M Margin Real Bank Hang Bank Bank Hang Bank Bank Hang Bank Bank Hang Bank Bank Hang Bank Bank Hang Bank Bank	• • • •
	Heart Monophetanan Heart Manager Annual Annua	 March Mall Resident A cards March Mall Resident A cards March Mall Resident A card and a card and a card and a card a c card a card a card	n n n nationalisation and a second seco	n n n hard the constant		Na Kataga Kata, Ka Katala Tangga Ang Katalan	Nation of the state of the stat		 March Rodorgen Ha, Sala March Rodorgen Ha, Sala No. No. No. No. No. No. No. No. No. No.	A set a subsequence long a general many manual set and a set and a set and a set and a set and many a set and a set	A set researcher set and set a	 An if the one waveful region is may 		Le fra discussiones artes a televisiones autores angles in term a sub-autores long discussiones angle discussiones and angle discussiones and and and angle and angle and and and and and angle and and and angle and a sub-autore discussion and and angle and angle and and angle and angle and angle and angle and angle and angle and angle and angle and angle and angle and angle and angle angle and angle and angle and angle and angle and angle and angle angle and angle and angle and angle angle and angle and angle and angle and angle and angle and angle and angle and angle and angle and angle and angle and angle and angle and angle ang	An A Manage Manage Manage Manage Manage Manage Manage Manage Manage Manage Manage Manage Manage Manage Manag Manage Manage Manag	• • •		Nas 2 Nortunga Ran Sala S Nortun Sala S Nortun Sala S	• • •
	un regular in terms of the second sec	an na ba ba na sa a na na sa sa sa sa sa sa Sy na pana	· · · ·	 Her Manager A Barrier Marcel Marcel Marcel Marcel Marcel Marcel Marcel 		• annangen . • •	san / Roi san Maria / Roi san Maria / Sanan Maria / Sanan Maria / Maria		• annagen . • • •	A constraints of the second se	Management and a standard and a stan	A 1 Autor and a constraint of the second sec			Han and an Markowski warten Markowski warten	a substantia and substantial and substantial and substantial a	N AND AND AND AND AND AND AND AND AND AN	Math Adduction an Antonio Mathematica Math	· · · ·
-	No. 1 Process Visit Approx. In Concession, 1 Process Visit Approx. In Concession, 1 Process Visit Approx. In Concession, 1 Process Visit Approx. In Concession, 1 No. 1 No. 4 Procession,	Not any descent statutes in metaleura argue tarateres facultarias Presente descent ser metaleura de la desta descent metaleura de la desta descent metaleura de la desta descent metaleura de la desta descent de la desta desta desta de la desta desta desta de la desta de la desta desta desta de la desta desta desta de la desta	 No consistenti di secono di secon	• • •	sana manah ka Manga manahasi Manahasi da ka ka Manahasi da ka ka Manahasi da ka ka Manahasi M	No 1 Mangalawan No 1 Mangalawan Mangalawan Na Mangalawan Na Mangalawan N	No. 7. Normally No. Normality Part Normality Normality Sector No. Normality	x x	en - So zagolina en e	And Tagger and Tag	A respective sector of the sec	un vien stand and the stands with the set and address they beam	т и и т и т и		a ka z minga kanaka ka z minga kanaka minima kanaka	• • •		Mar Androgo Mar Mar San	• •
50.	And Property Restriction and Annual Stream Pro- main and Annual Stream Pro- Berlin and Annual Stream Pro- sensation Stream Pro- sensation Stream Pro- Service Stream P	·	• • • • •	· · · ·	SALA PERSON NO. TANAN MILANA SALANA SAL		Such assumed for the second second second second second and second secon	× ×		And Application of the Applicati	 An analysis of the set of the s	-		LA TRUBUSCION DE LA CONTRACTION DE LA CONTRACTIO	Mar a sundarp longer Mar 1 Martines Mar	•		Mar J Mulage Dominist Marga Range Marga Ma	• • • •
	Martin Fragment form with the state of the s		A the second sec	a v a services		An Announce and An	Anno a Marcani Androgostano And		Les Ansan et les a	 Mark Minisorg & Berginsmitter and American Mark Mini	a in an anna ann ann an ann ann ann ann		, , , , , , , , , , , , , , , , , , ,	A Managama and a second and as second and a	Ba Yanaya kuma Yana ya kumana aya kumana	•		Mari Walange Sala Mari Maria Maria Ang Maria Maria Maria Maria Maria	• • • •
	Net v Alex Server Alexandrom (Server) - Serve	·	And Provide well in terms of 2 is the provide well in terms of 2 is the provide well in the provide well in the 2 is the 2 is the provide well in the 2 is the	N N M HARD		Aust Projektovite understand setupation between the setupation of the setupation of the setupation of the setupation of the setupation of the setupation of the setupation	Mai P Mont Malagefarin Malagefarin Januar Januar		Mr. Rocherator autores annotations market des annota	in the set of the set	A statistical stat	•		a train success the energy of the same training of	Na Palappina a Na Palappina a Na Palappina ang	· • •		Naci Yanga Rasala Maka Manana Angelanda Ang Raja Andrian Raja Angelanda	
examps	Anno A surving construction of an administration as used on a survival as a survi		A second	s e e estatution		The second secon	an second a	× .	The second secon	He is a balance control to c	An Analyzing and a second and a	•	, , , , , , , , , , , , , , , , , , ,	A 1 YO DE TOURS DE LE REPORT DE	Na Palagolatan Yangarina Yangarina katala	* *		Mar Fillinge San Nach Igen Mar Kan Igen Mar Kan Mar Manadal	
	An in Theorem and a large second seco		 A manufacturation contained 2. A many inclusion contained - manufacturation contained - manufacturaturationed	• • •		Kan Amara and Kan Share and Amara and Amara and Amara and Amara Management and Amara and Amara and Amara Management and Amara and Amara and Amara Management and Amara and Amara and Amara and Amara Management and Amara and Amara and Amara and Amara and Amara Management and Amara and Amara and Amara and Amara and Amara Management and Amara and Amara Management and Amara and Amara Management and Amara and Amar Amara and Amara			Les France des Balances des Pro- normalités de la construction de la construc- no autorité de la construction de la construction de la constructio	No. 1 menungi kalawarata Kristo Man No. 1 menungi kalawarata Kristo Man No. 1 menungi kalawarata Kristo Man	An exploration of the strength	•	s s		Les transportes ters transportes des t	sas in trackage for so the A second s	n mai , n n mai ,	Mari B. Burgap Mari B. Burgap Mari B. Santa Mari Mangapi K. Bar at Mari Mari Mariana Mari Mariana Mari Mariana Mari Mariana Mari Mariana Mari Mari Mariana Mari Mari Mariana Mari Mariana Mari Mariana Mari Mariana Mari Mariana Marian Marian Mariana	• • • •
1. MINIMUM	and P access and provide and p		A Product of the solution is the solution of the solution of the solution of the solution is the solution of	a a u tao ka un donad Tao adoos ago		Milit Future of Million Millio	W Ser P States annahim annahim		MAY Dava Barrier Sandaria May Dava Barrier Sandaria Martine Sandari Martine Sandaria Martine Sanda	e . Na Ferrar Maginta Structure Ma Ferrar Structure (Structure)	Manual Manu Manual Manual Manu	• • • • • • • • • • • • • • • • • • •			Na Pakagalanan Para Kadapatan Para Kadapatan	• • •		Mag 2 Nu Manga San San A Mat S. Yanga San A Mat San San A Mat San San A Mat San San A	
	An a single general chair flow, long any pan- tite and any single collection of the collection of the spectra flow on the collection of the collection of the collection water, interaction of the collection of the collection water, interaction of the collection of the collection of the collection of the collection of the collection of the collection of the collection of	· · · ·	Lan F Russian and Barray and Construction and Construction for an advertised to the Construction for the Advertised Section and Construction and Construction and Construction of the Construction of	• • • •		And the top separate and the t	•	· ·	An and Manghangana, Manghanga Manghangana, Manghangana, M	une e Rossentino que programa e conference non investo de la calca giunge en securar non la conferencia de la que programa de la conferencia de Rospelantes e Rossentinos en timo	A construction of the second s			an i na interna sensa provincia se man digen na tra se a subarrante in segundaria. Un tra se a subarrante in segundaria se man de la segundaria de la segundaria na tra se a subarrante internativa de la segundaria de la segundaria Regindaria de la segundaria	•	• •		•	W + Kultup Instant. W + Kultup Instant. Weiner Romann und eine Affense
	Sand Mudergelmanna. See Sand M	· ·	• • • • · · ·	n n an			Batri Riccan Jonation administration		. .	we i francé dia companyané	In the second se			A Y LINE THE AND A STATE AND A	Na Photografiaton Wei Resources Arriteria	• •		And a diverge the second secon	A second se
	And Physical and Physical Stream (1999). Methods and Physical Stream (1999). Method	·	× • • • · · ·	n n n kartakanan Se aktorenge		· · · · ·	a an r an		• • •	en e Anton d'An es sung constant An es North Anno Anno a Anno Anno Anno North Anno Anno Anno North Anno Anno North Anno Anno North Annno North Anno North Anno North Anno North Annno North Annno Nort	A second	•			No Federation We Federation System Stations	• •		Sea of scheropy to the scherop	And a distantial and address of an an and years where the second
	Exceptions Arconsequences		Main Tao Kana Kana Kana Mainta Mana Kana Kana Mana Kana Kana Kana Kana Kana Kana Mana Kana Kana Kana Kana Kana Kana Kana Mana Kana Kana Kana Kana Kana Kana Kana	т т <mark>т</mark> на настаниениениениениениениениениениениениениен		Hardward H Hardward Hardward H	 Marchine		And Anoman Series										
ng o transition	All Neurophiness. * *			N N N N N N N N N N N N N N N N N N N			n intention	· ·							A - Narage Sanaa A - Narage Sanaa Angelen Sanaa A - Narage Sanaa A - Narag			Lan and K. Bar Mark S. Bar Mar	La dari fata safa ang ang ang ang ang ang ang ang ang an
	see Schaptersee see a second		· · · · ·	 a Not to make a state of the second state 			And Alice			· · · · · ·	A constraint of the start of th		· ·					Anna training and Anna training anna training anna training and Anna training and Anna	Addressessessessessessessessessessessessess
ningan darap tean filmer	Hard States Parameter Hard States P		See Faculty for the American Section 2014	x x x x		No. As Second Se	fan fan en anwen op	· ·	Las Kalapinan	Hand 2 - Handberg Lander	A set and a set		-		K LA Y Minipu Kanak	 N State Pathogene Law N S	1	Mari Balange Sala Mari	
eneropout solate (Ferg	A Sector Reling Instant. A A		An a fair i fair	• • • •		The first hard and a second se			And the Mandard Manager and Manage Manager and Manager	the second	A 1 All Annual A	•		A I NO ROMAN AND AN AND AN	Mar 2 Malay Norman Mar 2 Malaysia Angular Solution			San Balago San Balago Manakan Magamanakan Ang Kanakan Manakan	• • • •
	e of indication constructions of a structure of the indication of the indicatio	No. 2 No printer former. No. 2 No.	 A construction of the same set of	• • • •		Management			A Destination of the second of	A 1 1 of the Table particular distribution of table particular distrest distribution of table particular distribution of table par	An an analysis of the state and the state an				Na P Shapp Smiss				• • • •
-	Sura Kataga Kanada Sura Hang Andrasa Suna Ang			• • •			•	· ·	• · · · · • •						an Harapatan Managatan Managatan Antanan Antanan			San 2 Bartingo Barton Carlos San	* * * * * * * * * * * * * * * * * * *
	the second		 We find the descent of the second seco	• • • •		And A Statut of Markov and A	• · · · ·	· ·	Andream General Para Beneral Para Beneeeeeeeeeeeeeeeeeeeeeeeeeeeeeeee	We if an anomality is may be a set of the se	An and an		-	1 You Division Strength Str	en Haringelonen				
	 Mark Transmission Constraints of the State Stat		 All a Strange data to many methods, but a strategies of the strategies	s .		Ingeneration and an end of the second			Angene induced and a second second second second second second second and second second second second second second second second second second secon	 A set material table and set of a set of the set of t	A constraint of the constraint		a a a		Aller and Andread Manipung and	An in a hong the set of the set o		Mar of Walkings Sola Mar N. Mar San	

	a set ang na para sanana ang na a sa a sa a sa a sa a sa	Angel Ange	 All and a Transmission of the instrument in a ground an advection masses and the advection of the instrument of the instrument within instrument and a strument within instrument in a strument of the instrument National Advection of the instrument Nation	inter a a	-		And Environmental memory and an an an and an an an and an	· ·		And it for a first start with second program of the second start and second start bulk of the second start and second second starts and second start second starts and second start second starts and second starts second starts and second starts second starts and second starts second starts and second starts second starts and second starts	· ·	was a wante with some of a some intervention of the some of a some intervention of the some of a some of the some of the some of a some of the some of the some of the some intervention of the some of the some intervention of the some of the some intervention of the some	Apple 1 and investory of the last to the last of the last operation of the last operation.	Analy And a subde advantage of the op-	 •	 And a field from the time of the time of parameters are required as a second se	· ·	ninga fan kan Na Alfand Ma His Bolham	 •	 	Anna A Na Anago San San S Man San S Maga S Ana Alina Maga S Ana Alina Maga S Ana Alina Maga S Ana Alina	· ·	•
an performance partners	Hare Managelow too Second and American Second and American Second and American Second American Sec American Second American Se	•	 •		•		•		•	 •		un training the form	 We & Film Internet al History No. 50, WH 100, History AND History No. 2010, Walking and History And History And History And History No. 2010, Walking and History And History And History No. 2010, Walking and H	new index is the Logical solution of the interview interview interview interview in the solution is a solution of the particular	 A set	 Hard a sub-space respective difference applicable and engine and the space applicable applicable and the space applicable	a a bat ana ana ana ana	An F A Strand Control on and A Analysis of the second sec	 Ann y Northego fan Ian I. Bais y Northego fan Ian I. Bais y Henrik an Al d'Br Roman Anny Roman Kanaga an Anthras Kanaga A.	 	Kata P. Na dhugo Tana kata S. Mag S. Shaga Sahi Mag S. Shaga Sahi Mag Sahara Sahi Mada Sahara Sahi		•
	ered statigtered a data tati tati sagata falsa sara saga sagata sa	B New of controls as Noting Second Rest Strange Section 10 at 2019 Notification Region Advances on process Parking Section 2019 Notification Section 2019 (2019) 10 at 2019 Notification 10 at 10 at 2019 Notificatio	 Ben P Are Store School - mage School - school - school - 		 Next National States San Laboration 		 New Previousnast Responses, regionarization, 		•	 Net A feature school might defense, mighter active. 		an and the difference of the second s	We a final sector of the loss fields with the field of the sector of the loss	Antina k Kana Mi Manga Mara P handah semenangkar man makala separah kang kang kang kang Manga Manga Kang Kang Kang Kang Manga Manga Manga Kang Kang Kang Kang Kang Kang Kang	 •	 Next 7 Tool Price Sector 100 TO 100 Price Sector 100 Pric		No ana ana ang ang ang ang ang ang ang ang	 •	 	 Next Marcen assaution demonstrate 		 • • • • •
educate vice (m)	 No.1.2.1.2.2.2.2.2.2.2.2.2.2.2.2.2.2.2.2.		Anna P. Thai (proving 1994 cell) units and a constraint of a cell and the and a constraint of a cell and the analysis of a cell and		an fan it fak som somer Konsenseringer	· ·	Mart of a signal parameter software (1997) and a signal parameter ware software (1997) Mart Wart Strategies (1997) Kanton St	, .		 No.4 Final (Indulgation and Indulgation) The Control of the Indulgation Interrupt and Indulgation and Antonio pages and Antonio Antonio pages and Antonio Antonio pages and Antonio Antonio and Antonio Antoni		 Bai Langung ang pang pang pang pang pang pang pan	Ang a mai pang ang ang ang ang ang ang ang ang ang	nua anteriora de la constructiva de la construcción	 ker Muse waaftersamerep 	 and Management			 •	 	•		•
n-familier at (maj	ten di a factora di la soli algi bara una fina faci alla di la soli algi bara una fina di la soli algi bara una fina di la soli algi bara una di la soli algi bara una di la soli algi bara di soli algi bara di la soli algi bara di la soli algi bara di la so		 Mail J. 2004. (school of the set		Maria Maria Mandali		Mark of disput, journey with structure journey schap, bol of the sam water sets the schaber of an annegative first schaber of the schaber of the			 Sec. 2 This (solution) This is a set of the solution of the so		a bas i fal con modeler non minori dipie and minori dipie	An a strategicture processor at strategical test strategicture and a strategicture at strategicture and a strategicture and a strategicture at strategicture at strategicture and a strategicture at strategicture at strategicture at strategicture at strate	 Marco P. Statistical and could control for and the activity of the second could be been been been been been been been b	 And a loss consistent numericage. 	 nde 2 fild over bland her vanwer age			 •	 	•		×
na farana ka sa mang kana ka pakana sa pang	We is a first the offer analysis place and that if is a first set of the		 an a Problem State of State St		Mar Maria Maria Maria		We of Separat persons white reacting of the entropy, Not details of entropy the context of entropy theorem names			 sun 3 File (stategent) and that with a strategy the factor of a strategy strategy and memory and strategy strategy and memory and strategy strategy and allowers strategy strategy and strategy strategy and allowers strategy strategy and strategy strategy and allowers strategy and allowers and allowers and allowers and allowers and allowers and allowers and allowers and allowers and allowers and allowers and allowers and allowers and allowers and allowers and allowers and allowers and allowe		In the second	And a meta-baseling mery and mero (with a suscepting of the mero and the suscepting of the suscepting of the suscepting which a first or may suscept and suscepting and the suscepting and the suscepting of the suscepting of the suscepting of the suscepting of the suscepting suscepting succepting s	and and and and and and and and and and	 And A Marcan consistence and p. 	 Main f Mill som Mannel hannanner myr.	s		 •	 	•		•



mottmac.com